A joint collaboration between Stark County Public Health Agencies:

Alliance City Health Department

Massillon City Health Department

Canton City Public Health Stark County Health Department

Stark County, Ohio August 19, 2021 Epi Report

COVID-19 Snapshot Stark County, Ohio as of 12:00pm August 19, 2021 August 5, 2021-August 18, 2021
Number of Confirmed & Probable Cases in Stark County
816

Rate per 100,000 in Stark County Population 220.2

CDC Level of Community Transmission: High 8/11/2021-8/17/2021

Confirmed Cases

Total: 29,595

Active/Open Cases: 1,459

Closed: (includes Deaths) 28,136

Closed due to Death: 859

Probable Cases

Total: 5,535

Active/Open Cases: 286

Closed: (includes Deaths) 5,249

Closed due to Death: 142

Hospitalized Confirmed & Probable Cases

Yes: (includes ICU) 2,192

> Yes, ICU: 164

Discharged: 1,119

Age Range

Confirmed Cases: <1-108

Hospitalized in Confirmed Cases:

Deaths in Confirmed Cases: 21-108

All data contained is preliminary and is subject to change as more information is reported to Ohio Department of Health (ODH). Data presented in this document is based on data as of 08/19/2021 12:00 pm (for Stark County data) and/or 2:00pm (for Ohio data). Cases from previous days are likely to change as more information is entered. Caution should be exercised as data is subject to change. Numbers may differ from ODH depending on time data was accessed.

For questions regarding this report, please contact: Amanda Archer, MPH aarcher@cantonhealth.org
Jessica Boley, RD, LD jboley@cantonhealth.org
Chelsea Sadinski, MPH SadinskiC@starkhealth.org













Stark County Epi Situational Report - COVID-19 Table 1 as of: 08/12/2021 12:30PM

Next report scheduled: 08/19/2021

Cases Reported to Stark LHDs					
Data from 5/20/2021-8/12/2021 (12-weeks)					
Positive/Confirmed	1,236				
Hospitalized	128	10.36%			
ICU Admissions	7	0.57%			
Deaths in					
Confirmed Cases	15	1.21%			
Probable Cases	357				
Deaths in Probable					
Cases	0				

Cases Reported to Stark LHDs					
Cumulative Data as of 08/12/2021 12:00					
Positive/Confirmed	29,100				
Hospitalized	2,093	169.34%			
ICU Admissions	159	12.86%			
Deaths in					
Confirmed Cases	855	69.17%			
Probable Cases	5,459				
Deaths in Probable					
Cases	142				

Descriptive Statistics for Stark County Confirmed Cases: Data from 5/20/2021-8/12/2021

Gender					
	Confirm	Deaths			
Male	576	576 46.6%			
Female	658 53.2%		5		
Unknown	2	0.2%	0		
Total	1,236		15		

Ethnicity					
	Hispanic	Non-Hisp	Unknown*		
Count	25	934	277		
%	2.0%	75.6%	22.4%		

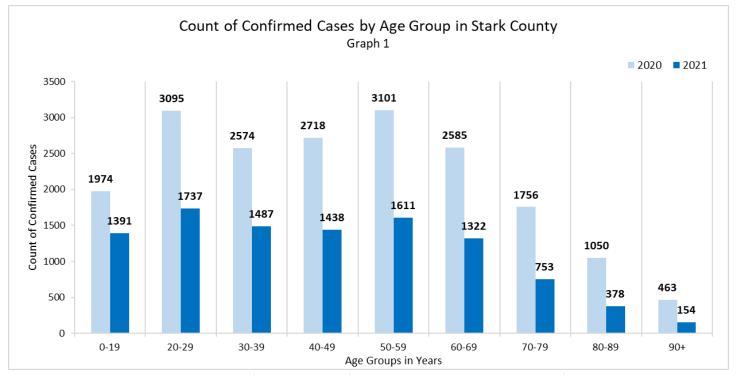
Race						
				American		
	White	Black	Asian/Pacific Islander	Indian/Alaskan Native	Other	Unknown*
Count	887	140	7	4	32	166
%	71.8%	11.3%	0.6%	0.3%	2.6%	13.4%

*Unknown counts includes refused to answer responses Hospitalization Information for Stark County Confirmed Cases-Cumulative Counts

Н	lospitalize	d	If hospitalized, in ICU?		Discharged from Hospital			
Yes	2,093	7.2%	Yes	159	8%	ICU	119	
No	25,016	86.0%	No	1,934	92%	Other	960	
Unknown	1,991	6.8%				Some case	s may be dis	scharged due
							to death.	

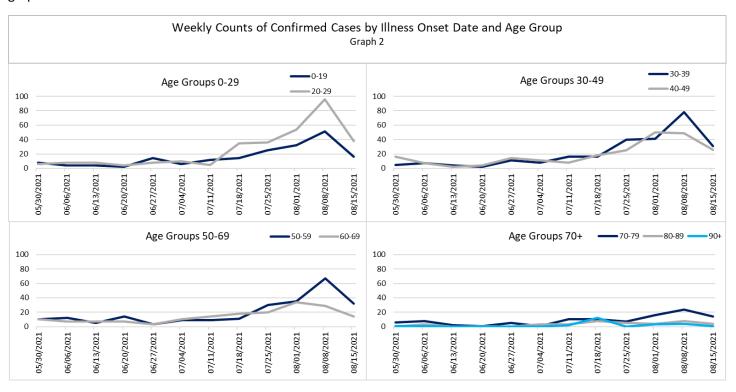
Stark County Vaccination Update as of 8/12/2021

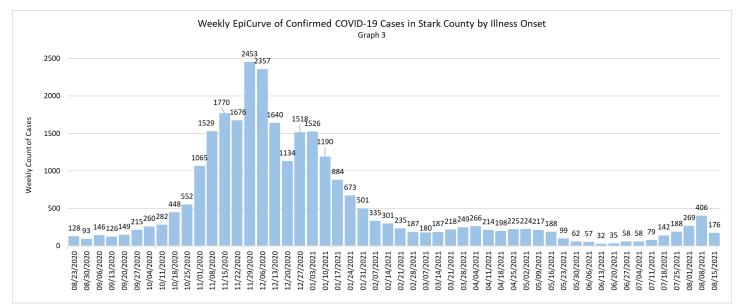
Current Vaccination Groups Eligible	Vaccine Started	Vaccine Completed	
Persons aged 12 and over	Count: 173,808	Count: 161,301	
	46.90% of population	43.52% of population	



Graph 1 shows the cumulative number of laboratory-confirmed cases by age group by year of diagnosis. There 8 confirmed cases (7 from 2020, 1 from 2021) in which date of birth is currently unknown and not shown in graph above.

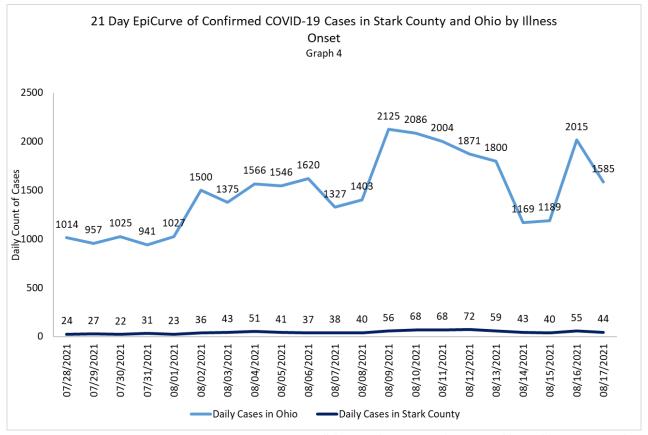
Graph 2 shows a breakdown of confirmed cases by week by age groups. As with all data contained in this report, caution is advised when looking at the past 2-3 weeks of data due to delays in testing results. Only 12 weeks of data is shown in graphs below.

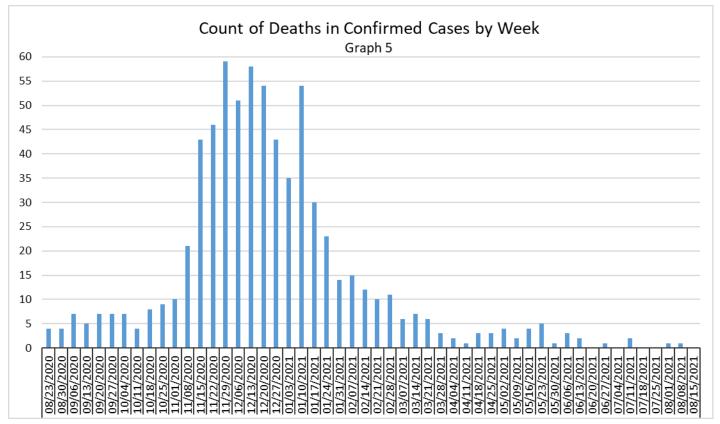




Graph 3 shows the EpiCurve which displays the total number of laboratory-confirmed cases per week, based on the illness onset date for Stark County. If the illness onset date is not available, the earliest known date is utilized, which could be the date the specimen was collected, the date of the test results or the date reported to the local health department. Counts will change as additional information is collected. Stark County's first confirmed case reported an illness onset date of 2/25/2020 but graph only contains 52 weeks of data. **This data only includes data up until 12:00 pm on 8/19/2021.**

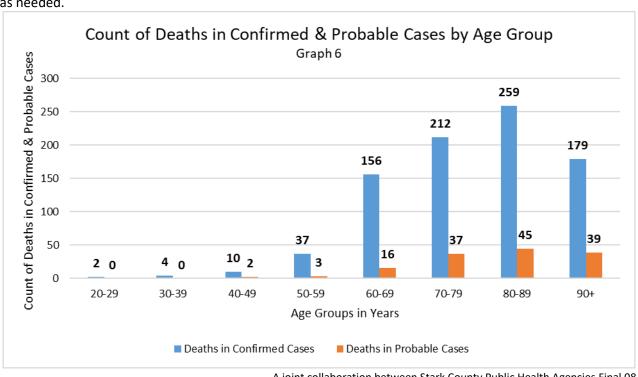
To help highlight short-term daily changes, Graph 4 shows daily counts of laboratory confirmed cases for a 21-day period. Due to decreasing case counts, this graph was updated on 7/8/2021 to no longer utilize a logarithmic scale.

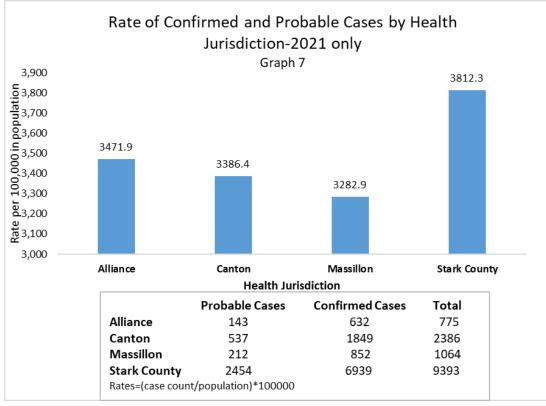




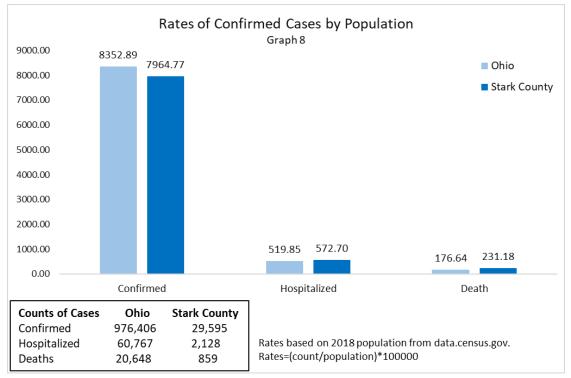
Graph 5 is a breakdown of death counts in laboratory-confirmed cases by week in which the death occurred. Includes only deaths reported to the local health department as of 12:30 pm on 8/19/2021. This isn't an automated process which is why it may be a week or longer for a death to be documented. Please see last page of report for additional information regarding deaths.

Graph 6 shows the breakdown in deaths in confirmed and probable cases by age group. Additional age groups will be added as needed.





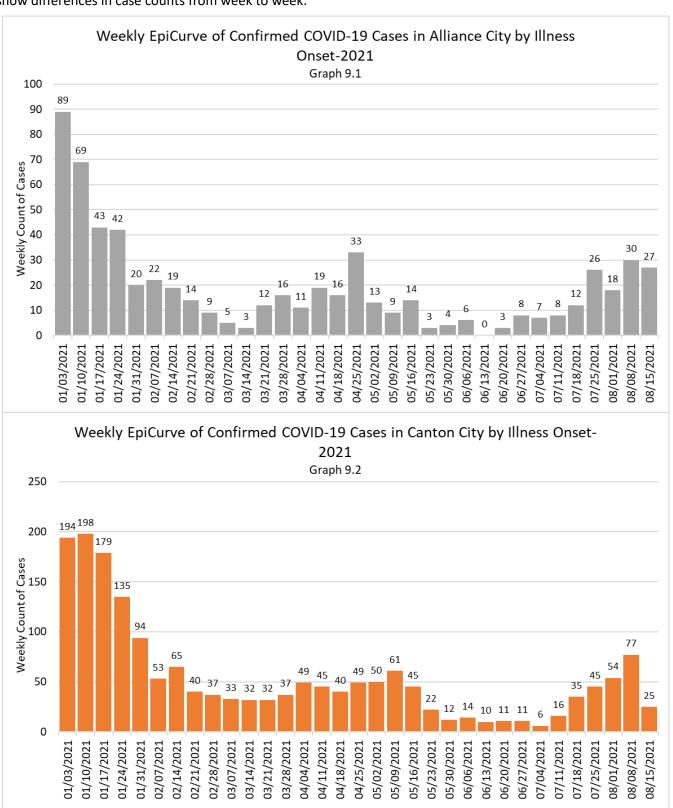
*Graph updated since 6/2021. Only includes cases with illness onset **in 2021.** Graph 7 shows the rate of cumulative confirmed and probable cases by Stark County jurisdictions. Alliance, Canton and Massillon jurisdictions covers those within those particular city limits. Stark County jurisdiction covers all other areas outside of those three city limits. Rates calculated by 2018 population census data.

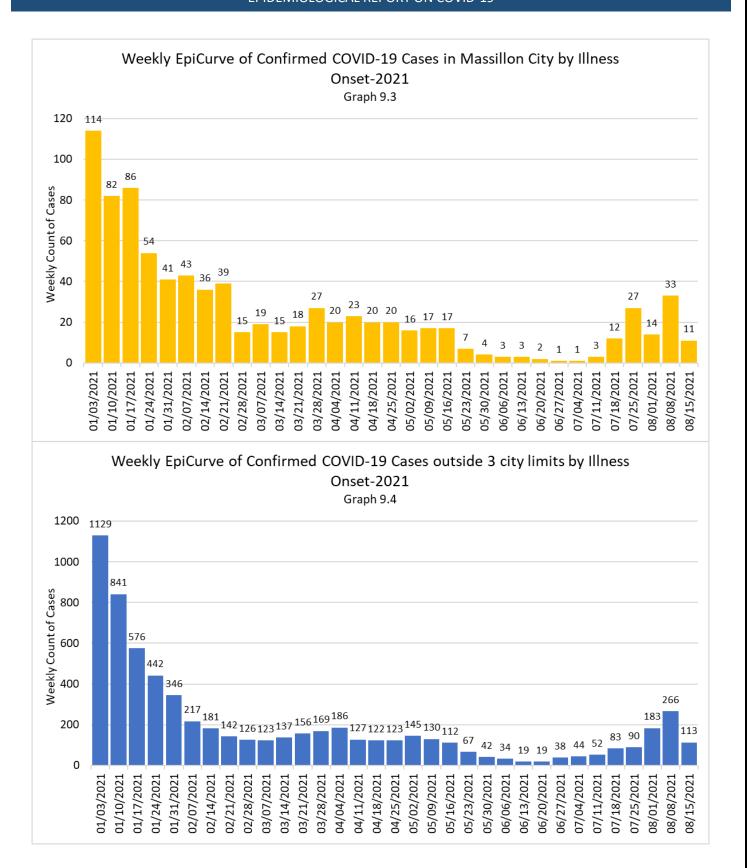


Graph 8 shows the rates dependent on the 2018 population in Ohio and Stark County. This graph works to compare cases in different populations by normalizing the cases per 100,000 persons. There was an error in 8/12/2021 epi report in which hospitalizations included both confirmed & probable cases.

- Ohio's rate of laboratory confirmed cases is 1.0x higher than those in Stark County.
- Stark County's rate of laboratory confirmed cases who require hospitalization is 1.1x higher than Ohio's rate.
- Stark County's rate of death due to COVID-19 complications is 1.3x higher than Ohio's rate.

To give health jurisdictions a clearer picture of cases within the 3 city limits and outside of those city limits, new graphs have been added. Graphs 9.1, 9.2, 9.3 are for each of the 3 city centers in Stark County. Graph 9.4 is for cases that occurred in residents outside of the 3 city limits. Please be aware that all 4 graphs have differing y-axis (vertical axis) to best show differences in case counts from week to week.





Based on stakeholder feedback, we have removed the graph on closed cases in August 2021.

We have removed the graph associated with health care workers and long-term care facilities. For more information on long-term care facilities including breakdown by facility and by resident/staff, please visit: https://coronavirus.ohio.gov/wps/portal/gov/covid-19/dashboards/long-term-care-facilities/mortality

Background from www.cdc.gov: Coronavirus disease 2019 (COVID-19) is a respiratory illness that can spread from person to person. The virus that causes COVID-19 is a novel coronavirus that was first identified during an investigation into an outbreak in Wuhan, China.

Confirmed

• Meets confirmatory laboratory evidence. NOTE: Asymptomatic infections are reportable as confirmed cases.

Probable

- Meets presumptive laboratory evidence AND was reported on or after November 1, 2020; OR o For reports received prior to November 1, 2020: meets presumptive laboratory evidence AND either clinical criteria OR epidemiologic linkage; OR
- Meets clinical criteria AND epidemiologic linkage with no confirmatory laboratory testing performed for SARS-CoV-2; OR
- Meets vital records criteria with no confirmatory laboratory evidence for SARS-CoV-2.

Counts and rates are based on date of illness onset. If onset date is unknown, the earliest known date is utilized. Any rates based on counts less than 10 are considered unreliable and caution should be exercised when interpreting. Due to testing restrictions, data may be skewed. Report compiled by Canton City Public Health.

Data is sourced from: coronavirus.ohio.gov, ODH data warehouse, and census.gov. "These data were provided by the Ohio Department of Health. The Department specifically disclaims responsibility for any analyses, interpretations or conclusions."

Beginning March 2, 2021, ODH changed from using Ohio Disease Reporting System (ODRS) for mortality data to utilizing Electronic Death Registration System (EDRS) data. This allows only deaths which have been verified by the CDC's National Center for Health Statistics (NCHS) to be included on the ODH website. This data is not updated daily. For the time being, Stark County will continue to utilize mortality data for ODRS with the disclaimer that data is considered preliminary and subject to change.

For information regarding test priorities, please visit: https://coronavirus.ohio.gov/static/docs/COVID-19-Testing-guidance.pdf

For information regarding testing sites, please visit: https://coronavirus.ohio.gov/wps/portal/gov/covid-19/testing-ch-centers/

For information on Restart Stark, including guidance and resources for Stark County, please visit: <a href="https://coronavirus-response-stark-county-resources-stark-county-nesources-stark-county-nesources-stark-county-nesources-stark-county-nesources-stark-county-nesources-stark-county-nesources-stark-county-nesources-stark-county-nesources-stark-county-nesources-stark-county-nesources-stark-county-nesources-stark-county-nesources-stark-county-nesources-stark-county-nesources-stark-county-nesources-stark-county-nesources-stark-county-nesources-stark-county-nesources-stark-county-nesources-stark-county-nesources-stark-county-nesources-stark-county-nesources-stark-county-nesources-stark-county-nesources-stark-county-nesources-stark-county-nesources-stark-county-nesources-stark-county-nesources-stark-county-nesources-stark-county-nesources-stark-county-nesources-stark-county-nesources-stark-county-nesources-stark-county-nesources-stark-county-nesources-stark-county-nesources-stark-county-nesources-stark-county-nesources-stark-county-nesources-stark-county-nesources-stark-county-nesources-stark-county-nesources-stark-county-nesources-stark-county-nesources-stark-county-nesources-nesources-nesources-nesources-nesources-nesources-nesources-nesources-nesources-nesources-nesources-nesources-nesources-nesources-nesources-nesources-nesources-nesources-nesources-nesources-nesources-nesources-nesources-nesources-nesources-nesources-nesources-nesources-nesources-nesources-nesources-nesources-nesources-nesources-nesources-nesources-nesources-nesources-nesources-nesources-nesources-nesources-nesources-nesources-nesources-nesources-nesources-nesources-nesources-nesources-nesources-nesources-nesources-nesources-nesources-nesources-nesources-nesources-nesources-nesources-nesources-nesources-nesources-nesources-nesources-nesources-nesources-nesources-nesources-nesources-nesources-nesources-nesources-nesources-nesources-nesources-nesources-nesources-nesources-nesources-nesources-nesources-nesources-nesources-nesources-nesources-n

For information on testing Statewide, please visit: https://coronavirus.ohio.gov/wps/portal/gov/covid-19/dashboards/key-metrics/testing

For information on vaccinations, please visit: https://coronavirus.ohio.gov/wps/portal/gov/covid-19/covid-19-vaccination-program